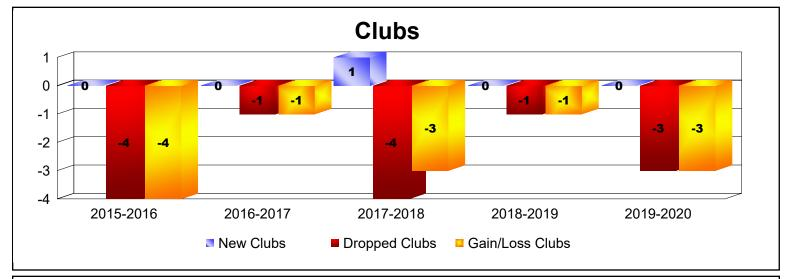
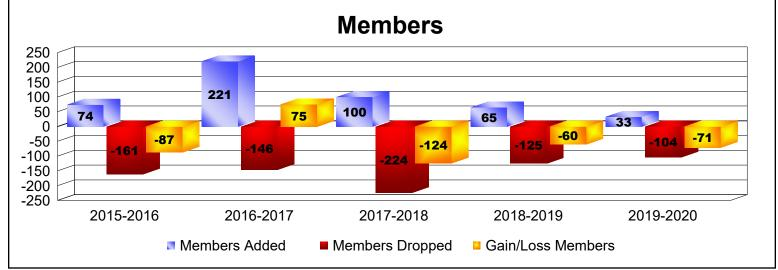
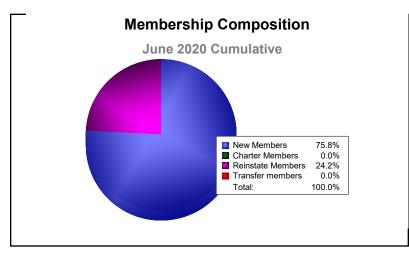
District F 3

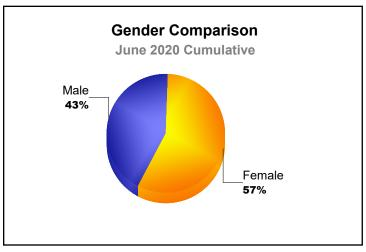
As of June 2020 Cumulative

Year	New Clubs	Dropped Clubs	Gain/ Loss Clubs	New Members	Charter Members	Reinstate Members	Transfer Members	Total Member Added	Total Members Dropped	Gain/ Loss Members
2015-2016	0	-4	-4	66	1	7	0	74	-161	-87
2016-2017	0	-1	-1	173	6	37	5	221	-146	75
2017-2018	1	-4	-3	53	29	17	1	100	-224	-124
2018-2019	0	-1	-1	48	0	17	0	65	-125	-60
2019-2020	0	-3	-3	25	0	8	0	33	-104	-71
Average	0	-3	-2	73	7	17	1	99	-152	-53









MBR0065 Page 1 of 1 7/7/2020 3:39:35AM